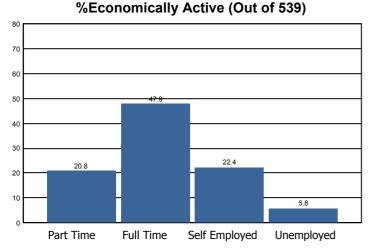
Education and Economy statistics for...

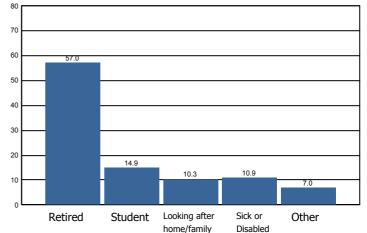


Shillingstone

All usual residents (Age 16-74)	841
Economically Active (Employed or actively seeking	539
Economically Inactive	302



%Economically Inactive (Out of 302)

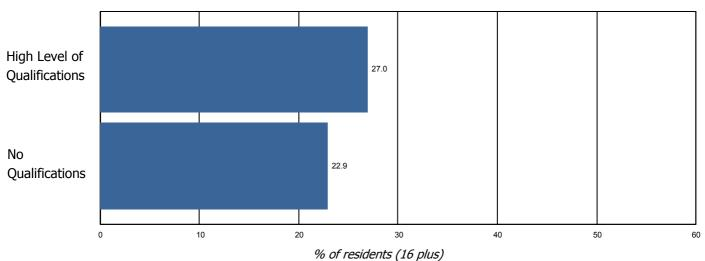


Occupation

All usual residents in employment (Age 16-74)	504
% High Skill Occupation	40.9%
% Intermediate Skill Occupation	40.9%
% Low Skill Occupation	18.3%



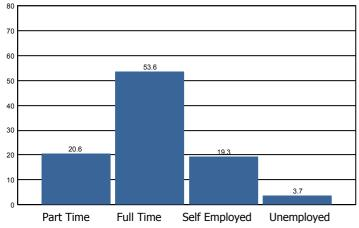
Qualifications



North Dorset

All usual residents (Age 16-74)	49,140
Economically Active (Employed or actively seeking	34,878
Economically Inactive	14,262

%Economically Active (Out of 34,878)

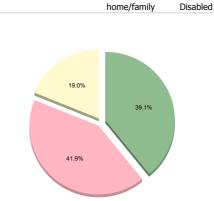


Occupation

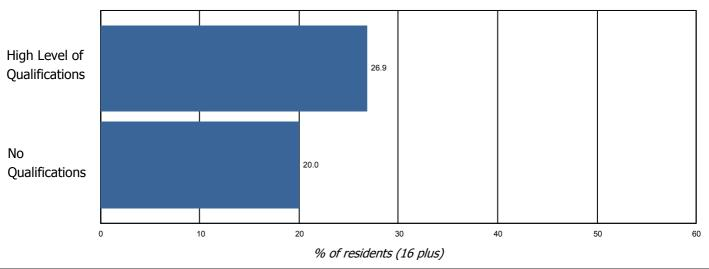
All usual residents in employment (Age 16-74)	33,432
% High Skill Occupation	39.1%
% Intermediate Skill Occupation	41.9%
% Low Skill Occupation	19.0%

70 60 50 40 30 20 13.3 12.7 10 6.1 0 Looking after Sick or Retired Student Other

%Economically Inactive (Out of 14,262)



Qualifications

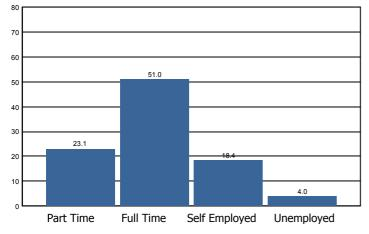


80

Dorset

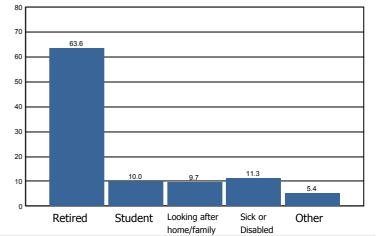
All usual residents (Age 16-74)	293,441
Economically Active (Employed or actively seeking	199,943
Economically Inactive	93,498

%Economically Active (Out of 199,943)

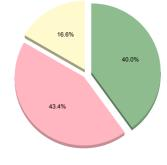


Occupation

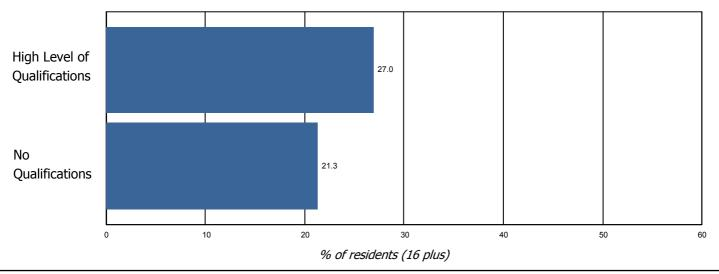
All usual residents in employment (Age 16-74)	190,903
% High Skill Occupation	40.0%
% Intermediate Skill Occupation	43.4%
% Low Skill Occupation	16.6%



%Economically Inactive (Out of 93,498)

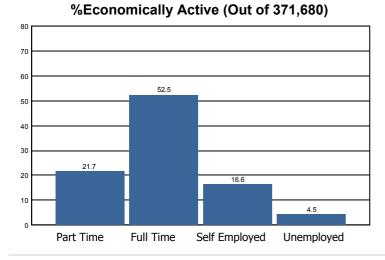


Qualifications



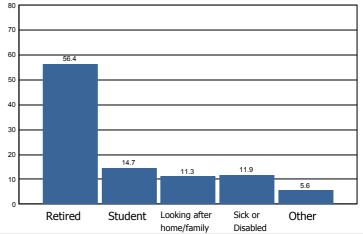
Dorset, Bournemouth and Poole

All usual residents (Age 16-74)	537,406
Economically Active (Employed or actively seeking	371,680
Economically Inactive	165,726

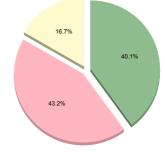


Occupation

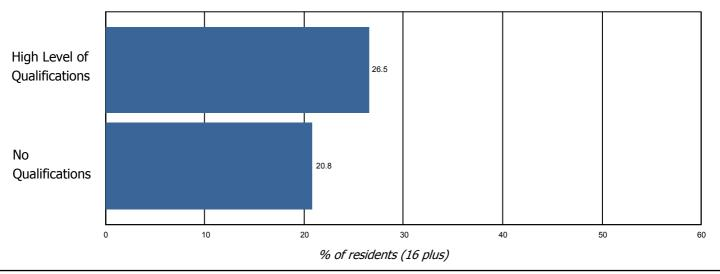
All usual residents in employment (Age 16-74)	351,798
% High Skill Occupation	40.1%
% Intermediate Skill Occupation	43.2%
% Low Skill Occupation	16.7%



%Economically Inactive (Out of 165,726)



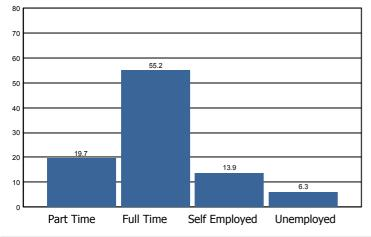
Qualifications



National (England and Wales)

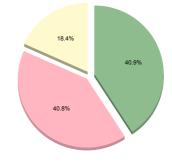
All usual residents (Age 16-74)	41,126,540
Economically Active (Employed or actively seeking	28,659,869
Economically Inactive	12,466,671

%Economically Active (Out of 28,659,869)



Occupation

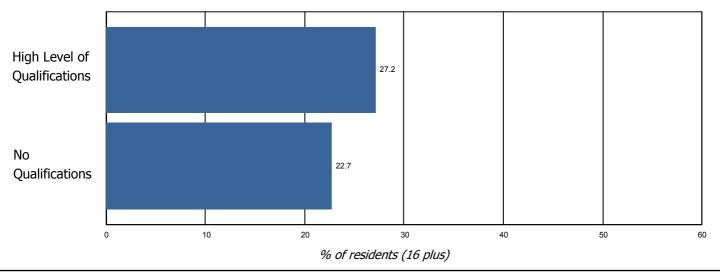
All usual residents in employment (Age 16-74)	26,526,336
% High Skill Occupation	40.9%
% Intermediate Skill Occupation	40.8%
% Low Skill Occupation	18.4%



19.2

Student

Qualifications



80 70

60

50

40

30

20

10

0

45.6

Retired

%Economically Inactive (Out of 12,466,671)

13.8

Looking after

home/family

14.3

Sick or

Disabled

Other