Dorset Census 2011





Bourton

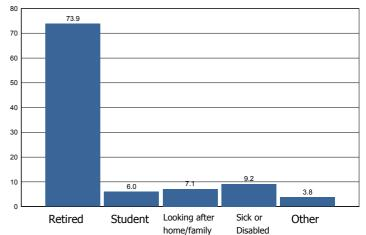
All usual residents (Age 16-74)	590
Economically Active (Employed or actively seeking employment)	406
Economically Inactive	184

%Economically Active (Out of 406)

Self Employed

Unemployed

%Economically Inactive (Out of 184)



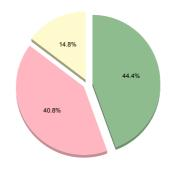
Occupation

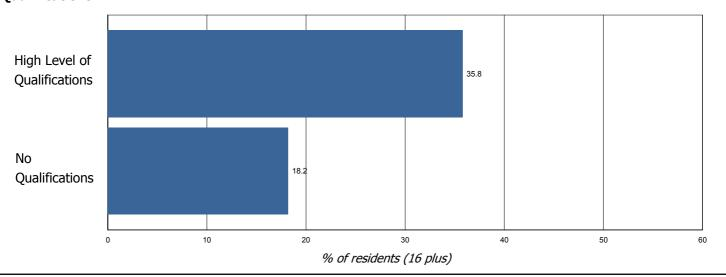
Part Time

20

All usual residents in employment (Age 16-74)	385
% High Skill Occupation	44.4%
% Intermediate Skill Occupation	40.8%
% Low Skill Occupation	14.8%

Full Time

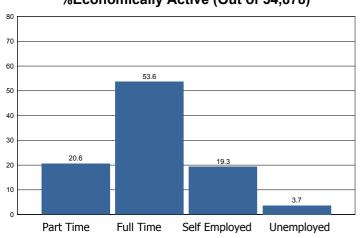




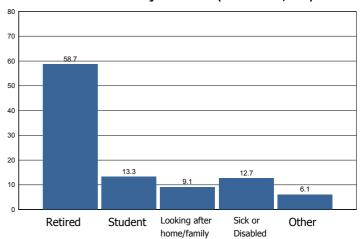
North Dorset

All usual residents (Age 16-74)	49,140
Economically Active (Employed or actively seeking employment)	34,878
Economically Inactive	14,262

%Economically Active (Out of 34,878)

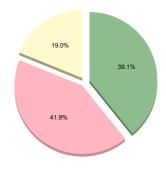


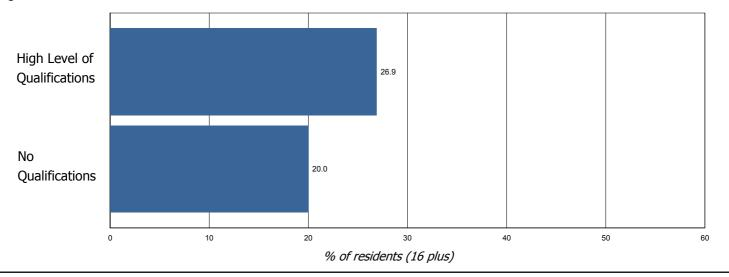
%Economically Inactive (Out of 14,262)



Occupation

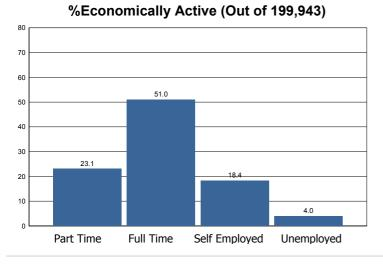
All usual residents in employment (Age 16-74)	33,432
% High Skill Occupation	39.1%
% Intermediate Skill Occupation	41.9%
% Low Skill Occupation	19.0%



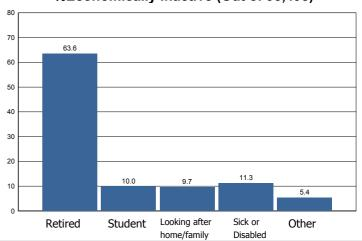


Dorset

All usual residents (Age 16-74)	293,441
Economically Active (Employed or actively seeking employment)	199,943
Economically Inactive	93,498

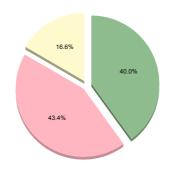


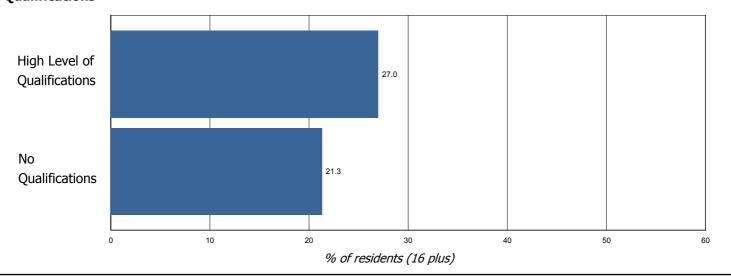
%Economically Inactive (Out of 93,498)



Occupation

All usual residents in employment (Age 16-74)	190,903
% High Skill Occupation	40.0%
% Intermediate Skill Occupation	43.4%
% Low Skill Occupation	16.6%



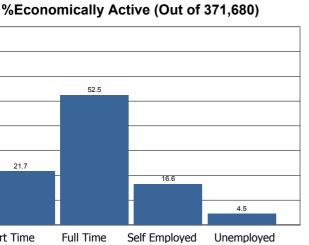


Dorset, Bournemouth and Poole

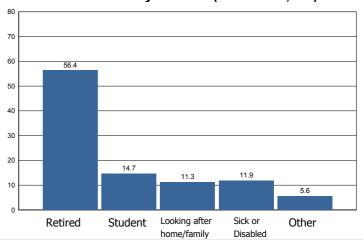
All usual residents (Age 16-74)	537,406
Economically Active (Employed or actively seeking employment)	371,680
Economically Inactive	165,726

52.5

Full Time



%Economically Inactive (Out of 165,726)



Occupation

Part Time

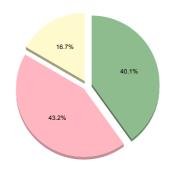
70

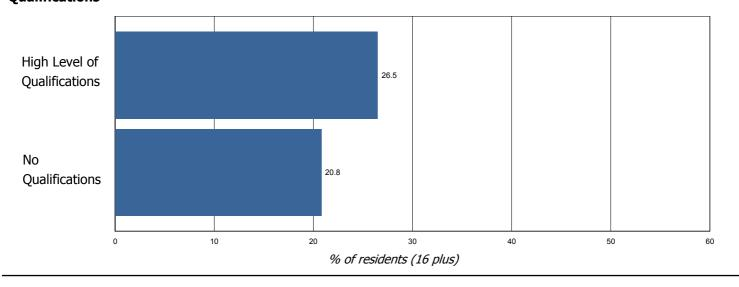
60

40 30

10

All usual residents in employment (Age 16-74)	351,798
% High Skill Occupation	40.1%
% Intermediate Skill Occupation	43.2%
% Low Skill Occupation	16.7%

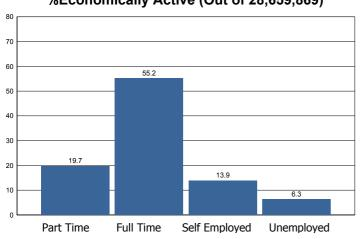




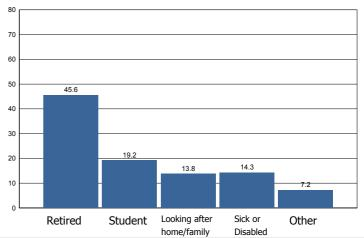
National (England and Wales)

All usual residents (Age 16-74)	41,126,540
Economically Active (Employed or actively seeking employment)	28,659,869
Economically Inactive	12,466,671

%Economically Active (Out of 28,659,869)



%Economically Inactive (Out of 12,466,671)



Occupation

All usual residents in employment (Age 16-74)	26,526,336
% High Skill Occupation	40.9%
% Intermediate Skill Occupation	40.8%
% Low Skill Occupation	18.4%

