Dorset Census 2011

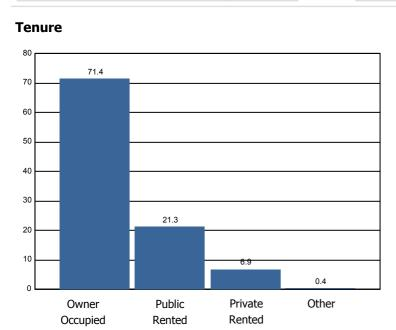
Housing statistics for...



Shillingstone

All households (with at least one usual resident)	479
All household spaces	507
% with no usual residents	5.5%

Average household size	2.3
Average number of bedrooms	3.0
Households with no central	6
heating	



Communal Establishments

All communal establishments	1
All usual residents in	56
communal establishments	

Cars

No cars/vans in household	9.0%
1 car/van in household	39.6%
2 or more cars/vans in	51.4%
household	

North Dorset

Occupied

Tenure

All households (with at least one usual resident)	28,670
All household spaces	30,416
% with no usual residents	5.7%

Average household size	2.3
Average number of bedrooms	2.9
Households with no central	709
heating	

70.5 70 60 50

40 14.3 13.5 10 1.7 Owner **Public** Private Other

Rented

Communal Establishments

All communal establishments	70
All usual residents in	3,011
communal establishments	

Cars

No cars/vans in household	12.0%
1 car/van in household	42.1%
2 or more cars/vans in	45.9%
household	

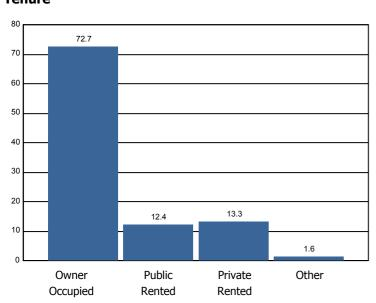
Rented

Dorset

All households (with at least one usual resident)	180,213
All household spaces	195,059
% with no usual residents	7.6%

Average household size	2.2
Average number of bedrooms	2.8
Households with no central	5,058
heating	





Communal Establishments

All communal establishments	594
All usual residents in	9,539
communal establishments	

Cars

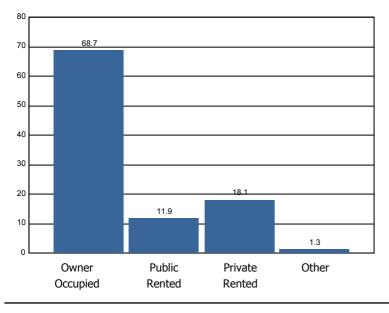
No cars/vans in household	15.5%
1 car/van in household	43.5%
2 or more cars/vans in	41.0%
household	

Dorset, Bournemouth and Poole

All households (with at least one usual resident)	326,117
All household spaces	348,721
% with no usual residents	6.5%

Average household size	2.2
Average number of bedrooms	2.7
Households with no central	9,654
heating	

Tenure



Communal Establishments

All communal establishments	1,132
All usual residents in	16,434
communal establishments	

Cars

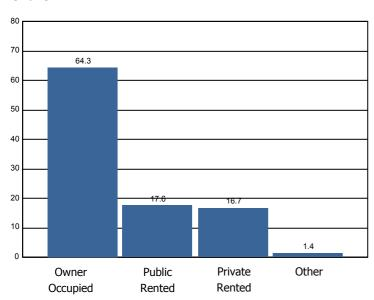
No cars/vans in household	18.6%
1 car/van in household	43.9%
2 or more cars/vans in	37.5%
household	

National (England and Wales)

All households (with at least one usual resident)	23,366,044
All household spaces	24,429,618
% with no usual residents	4.4%

Average household size	2.4
Average number of bedrooms	2.7
Households with no central	624,095
heating	

Tenure



Communal Establishments

All communal establishments	59,032
All usual residents in	1,004,799
communal establishments	

Cars

No cars/vans in household	25.6%
1 car/van in household	42.2%
2 or more cars/vans in	32.2%
household	